

OVERVIEW

The IsoBlock V module has been designed to provide high-quality isolated differential voltage measurements for aplications requiring scaling of high voltages, as well as superior isolation.

Each IsoBlock V unit hosts four separate isolated channels, each of which can be connected to separate measurement sources while providing a range of functional coverage up to 1500V. The input of each specific IsoBlock channel has its own isolated reference, and can be configured to suit user needs. All processed signals output from the IsoBlock unit are referenced in respect to the ground channel of the user's data acquisition system.

Verivolt designs its IsoBlock V modules with consideration for user great flexibility, high channeldensity and low power consumption.

SPECIFICATION

IsoBlock V	50V	100V	200V	300V	500V	750V	1000V	1500V
Bandwidth (-3dB point)	100kHz (100kHz to 1MHz custom)							
Differential input dynamic range	50V	100V	200 V	300 V	500 V	7500 V	1000 V	1500 V

Eletrical	
Accuracy (percentage of reading)	±(0.2% of reading + 0.005% range)
louding)	or ±(0.1% of reading + 0.005% range)
Max total phase shift at 60Hz	< 0.05°
Max Input delay (100kHz versions)	< 2.8 µs
Isolation voltage from primary to secondary	> ±1500 V
Withstanding common mode surge voltage	±5000 V
Withstanding differential mode surge voltage	±2500 V
Mechanical	
Mounting Type	DIN Rail
Connectivity (Connector for power in and signal out to/from the sensor)	Spring Cage connector
Outer Dimensions	3.9" x 3.5" x 2.5"
Channels	4 channels
Weight	198 g (7.0 oz)

Performance					
Input-Output non-linearity	< ±0.04%				
Integrated channel noise (Referenced to output)	< 1.2 mV				
Output voltage	±10V (±5V custom)				
Gain temperature drift	±50 ppm/°C				
Common mode rejection at 60Hz	112 dB				
Power Supply Voltage *	12V to 28 V				
Output type	Differential pair				
Output Offset Voltage (Referenced to output)	2σ < ±500 μV (typical) 4σ < ±1 mV (limit)				
Differential Input impedance	> 10 MΩ				
Insulation impedance	> 10 GΩ 2pF				
Output impedance	100Ω				
Environmental					
Operating temperature	– 25 to 70 °C				
Storage temperature	– 40 to 80 °C				

* New powering voltage range since January of 2020

- The isolation barrier of every device is tested with a 5 second partial discharge of 1800V for 5 seconds, with a detection threshold of 150pC.

- Withstanding common mode surge voltage is 2 seconds half sinewave.

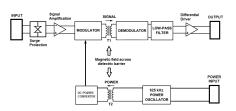
- Withstanding differential mode surge voltage is 4 seconds half sinewave.

HARDWARE DESCRIPTION

The IsoBlock V module is designed to isolate and scale down high voltages found in industrial enviroments. The end result is a signal ready to connect to any data acquisition system, while galvanically isolating the source from it.

Each channel of the IsoBlock module has a galvanic isolation from the input to the output that can eliminate large common mode voltages. In addition to that, each channel also has a protection stage at the input that guards it from surges.

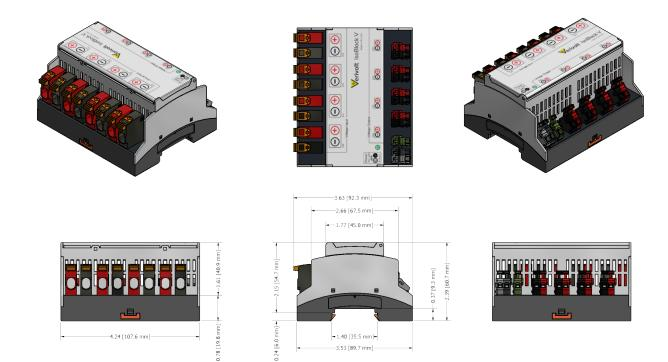
Following the input surge protection stage, there is an amplification stage that brings the input signal to a $\pm 10V$ range. This signal is modulated into a magnetic field, and then transferred across a galvanic barrier. A demodulating stage recovers the original signal, followed by an anti-aliasing filter and a conditioning stage to output a ±10V differential pair. The figure below shows a block diagram of the process decribed above.



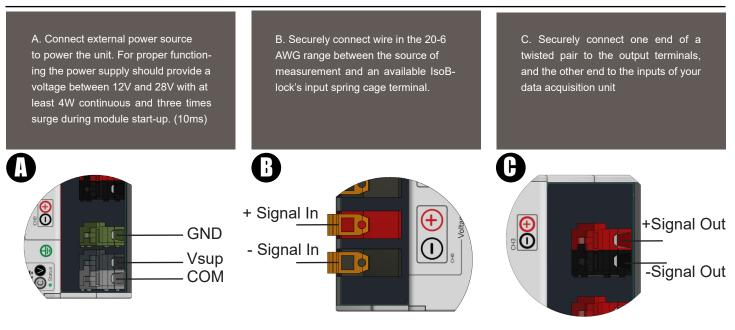
IsoBlock V single channel block diagram



MERCHANICAL DIMENSIONS



HARDWARE CONFIGURATION



Standards and Certifications • CE

THIS SENSOR IS NOT A SAFETY DEVICE AND IS NOT INTENDED TO BE USED AS A SAFETY DEVICE. This sensor is designed only to detect and read certain data in an electronic manner and perform no use apart from that, specifically no safetyrelated use. This sensor product does not include self-checking redundant circuitry, and the failure of this sensor product could cause either an energized or de-energized output condition, which could result in death, serious bodily injury, or property damage.